

**Investor Presentation February 2017** 



# Disclaimer / Important Disclosure

This presentation has been prepared by Natco Pharma Limited (the "Company") solely for information purposes without regard to any specific objectives, financial situations or informational needs of any particular person. This presentation should not be construed as legal, tax, investment or other advice. This presentation is confidential, being given solely for your information and for your use, and may not be copied, distributed or disseminated, directly or indirectly, in any manner. Furthermore, no person is authorized to give any information or make any representation which is not contained in, or is inconsistent with, this presentation. Any such extraneous or inconsistent information or representation, if given or made, should not be relied upon as having been authorized by or on behalf of the Company. The distribution of this presentation in certain jurisdictions may be restricted by law. Accordingly, any persons in possession of this presentation should inform themselves about and observe any such restrictions. Furthermore, by reviewing this presentation, you agree to be bound by the trailing restrictions regarding the information disclosed in these materials. This presentation contains statements that constitute forward-looking statements. These statements include descriptions regarding the intent, belief or current expectations of the Company or its directors and officers with respect to the results of operations and financial condition of the Company. These statements can be recognized by the use of words such as "expects," "plans," "will," "estimates," "projects," or other words of similar meaning. Such forward-looking statements are not guarantees of future performance and involve risks and uncertainties, and actual results may differ from those specified in such forward-looking statements as a result of various factors and assumptions. The risks and uncertainties relating to these statements include, but are not limited to, (i) fluctuations in earnings, (ii) the Company's ability to manage growth, (iii) competition, (iv) government policies and regulations, and (v) political, economic, legal and social conditions in India/ elsewhere. The Company does not undertake any obligation to revise or update any forward-looking statement that may be made from time to time by or on behalf of the Company. Given these risks, uncertainties and other factors, viewers of this presentation are cautioned not to place undue reliance on these forward-looking statements.

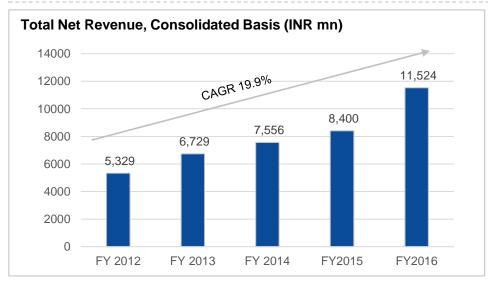
The information contained in this presentation is only current as of its date and has not been independently verified/ authenticated and are based upon to the best of the knowledge, belief and information. The Company may alter, modify or otherwise change in any manner the contents of this presentation, without obligation to notify any person of such revision or changes. No representation, warranty, guarantee or undertaking, express or implied, is or will be made as to, and no reliance should be placed on, the accuracy, completeness, correctness or fairness of the information, estimates, projections and opinions contained in this presentation. None of the Company or any of its affiliates, advisers or representatives accept any liability of whatsoever nature for any loss howsoever arising from any information presented or contained in this presentation. Please note that the past performance of the Company is not, and should not be construed as, indicative of future results. A number of adjusted measures are used to report the financial performance of our company. Potential investors must make their own assessment of the relevance, accuracy and adequacy of the information contained in this presentation and must make such independent investigation as they may consider necessary or appropriate for such purpose. Such information and opinions are in all events not current after the date of this presentation.

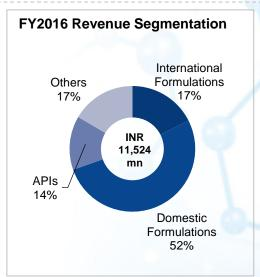
None of the Company, any placement agent or any other persons that may participate in the offering of any securities of the Company shall have any responsibility or liability whatsoever for any loss howsoever arising from this presentation or its contents or otherwise arising in connection therewith. This presentation does not constitute or form part of and should not be construed as, directly or indirectly, any offer or invitation or inducement to sell or issue, or any solicitation of any offer to purchase or subscribe for, any securities of the Company by any person in any jurisdiction, including in India or elsewhere, nor shall it or any part of it or the fact of its distribution form the basis of, or be relied on in connection with, any investment decision or any contract or commitment therefore. This presentation is not a prospectus, a statement in lieu of a prospectus, an offering circular, an advertisement or an offer document under the Companies Act, 2013, as amended, the Securities and Exchange Board of India (Issue of Capital and Disclosure Requirements) Regulations, 2009, as amended, or any other applicable law in India. We undertake no obligation arising out of this information or any consequence arising therefrom.

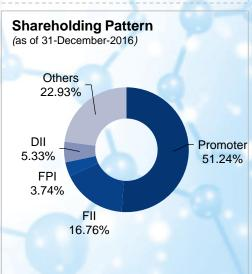


### NATCO Pharma at a Glance

- Vertically integrated pharmaceutical company with focus on niche therapeutic areas and complex products in Finished Dosage Formulations ("FDF") and Active Pharmaceutical Ingredients ("APIs")
- Diversified business model with presence across segments including Domestic & International formulations, API manufacturing and drug discovery
  - Products marketed in over 40 countries
  - Portfolio of 43 niche ANDA filings in the US including 20 Para IV filings (as of 15-Feb-2017) and 36 USDMFs filings (as of 31-Dec-2016)
  - Target to file 10+ ANDA's in the US during the next 2 fiscal years.
- Strong position in domestic oncology and gastro hepatology segments
- Portfolio of 28 products (as of 31-Dec-2016) catering to various oncology diseases including breast, brain, bone, lung and ovarian cancer
  - Launched the generic version of Gilead's Sovaldi (Sofosbuvir) and its combinations under its brands HEPCINAT and HEPCINAT LP for the treatment of Hepatitis C
- Strong R&D capabilities supported by two well equipped research centres and seven approved manufacturing facilities (five formulations and two APIs)
- Incorporated in 1981 and headquartered in Hyderabad currently employs over 3,500 employees across all locations

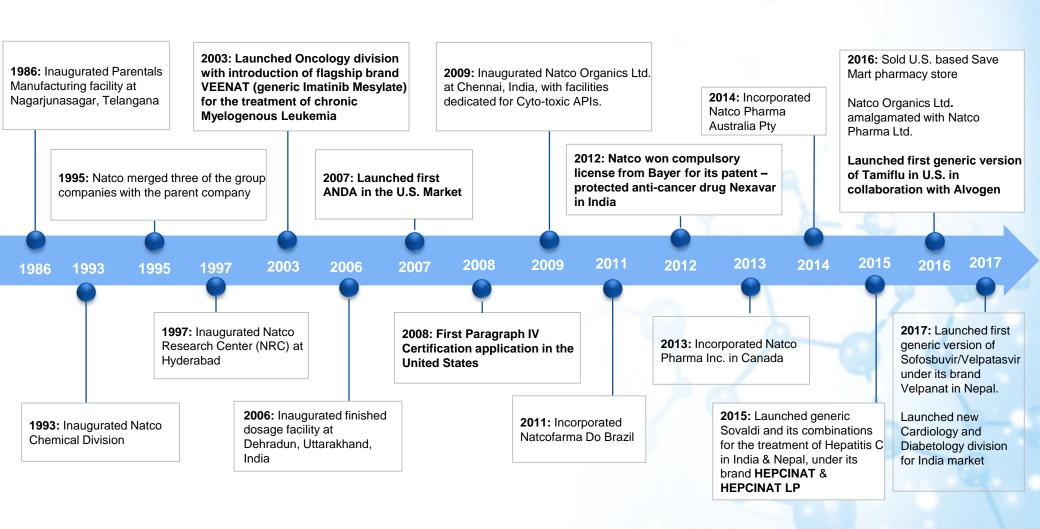








# **Company Evolution**





# **Key Business Segments**

#### **Formulations** API **Others** (Domestic & Exports) **Domestic** International Portfolio of niche and complex Leading Player<sup>1</sup> in India's Filed 36 DMFs in US with Operates one pharmacy store in US (Sold on April 7, 2016) products for US generic oncology space led by over 20 products under flagship brands like Geftinat, development (as of Dec-31-43 niche ANDA filings in the Operates in Brazil, Canada, Erlonat, Veenat, Sorafenat and 2016) US (as of Feb-15-2017) Singapore and Australia Bortenat through following subsidiaries: Vertically integrated for most 19 product approvals (1 yet Specialist sales force of 200+ of its FDF products to be launched) 24 products Natco Farma Do Brazil personnel and over 490 under review Exports focused on the US, Natco Pharma (Canada) Inc. **Overview** distributors Europe and Brazil Emerging presence in Canada, Natco Asia Pte Ltd.. Heralds a new beginning in the Brazil, Europe, Asia, Australia Singapore gastro-hepatology therapy and RoW markets segment with the launch of Natco Pharma Australia Pty Hepcinat Selective contract manufacturing business and other operating income **FY16 Revenue** INR 1580.10 mn INR 2311.20 mn \* INR 6341.96 mn INR 1627.08 mn (INRmn) FY16 Revenue



Contribution

<sup>\*</sup> Including Profit Sharing from marketing partners

<sup>(1)</sup> Source: Report On Pharmaceutical Industry by CARE Ratings, 2015

Note: All numbers are Gross Revenue

All data as of March 31, 2016.

# **Key Domestic Formulations Segments**

Oncology

Solid Tumors Virology

ICU

**Specialty Pharma** 

Ortho

CnD

Cardiology

Diabetology

**Overview** 

 The domestic oncology division deals with haemato-oncology and solid tumor products.

Hematology

These product portfolios consist of molecules that are of decisive therapeutic importance in cancers of blood, liver, kidney, lung, brain, breast, ovary etc. The Pharma specialities division deals with products related to Orthopaedics and Gastroenterology.

- The orthopaedics range covers all the important Bisphosphonates, including the oral and injectable drugs. All of them are segment first introductions and have established good brand equity.
- The Gastroenterology range deals with the novel drugs for Chronic Hepatitis-C that have brought a paradigm shift to the treatment and clinical outcome.

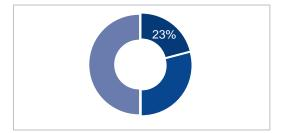
 The Cardiology and Diabetology (CnD) division was launched in early 2017.

- Current portfolio of products include:
- The anti diabetics range which offers one of the highest prescribed DPP4 inhibitors.
- The cardiovascular range which offers a comprehensive list of antihypertensives.

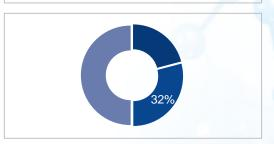
FY16 Revenue (INRmn)

Oncology: INR 2525.5 mn Third Party: INR 144.96 mn

FY16 Revenue Contribution



Pharma : INR 2594.1 mn
Third Party : INR 1077.40 mn



N/A

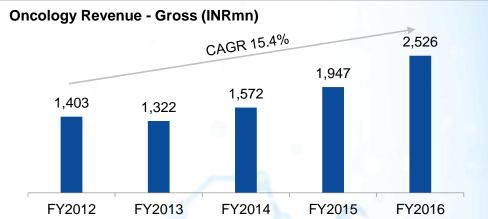
N/A

All data as of March 31, 2016.



# Leading Position in Domestic Oncology Segment

- Focus on oncology segment in domestic market and hold leading market share in operated portfolio of product
- Entered the segment with launch of Veenat (Imatinib generic version) in 2003
- Progressively widened its oncology product range from 6 in 2003-04 to 28 as on 31-Dec-2016
  - Portfolio catering to Breast, Brain, Bone, Lung, and Ovarian Cancers
- Sales and marketing of the product is supported by strategically located logistics network of 200+ marketing personnel & over 490 distributors



Oncology Portfolio

No. of Active Brands\*

Hematology

11

Solid Tumors 17

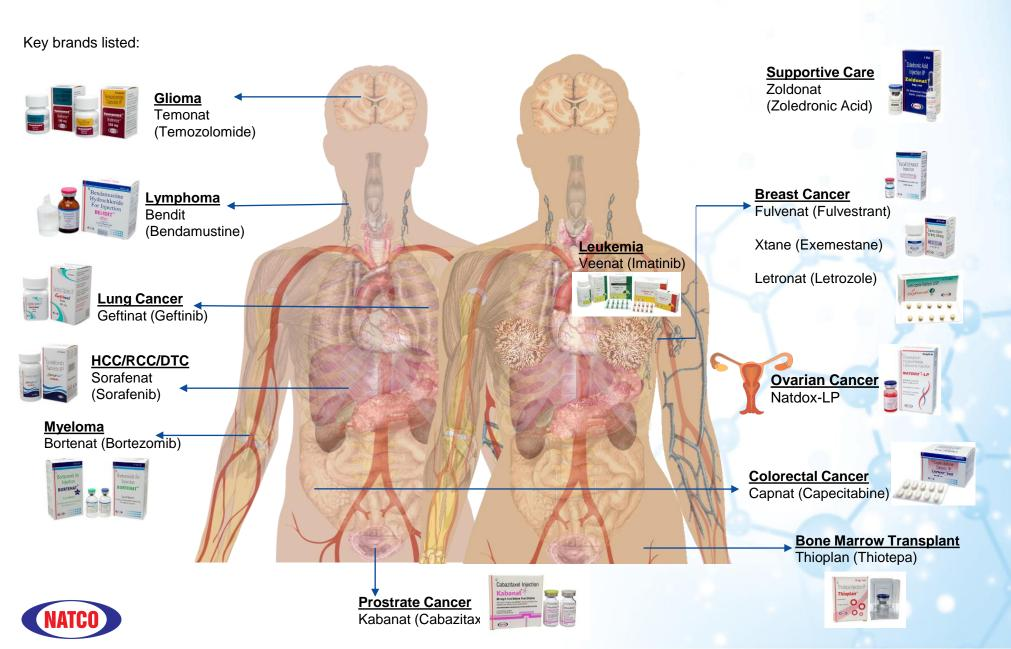


- ✓ Substantial reduction in the treatment cost of Chronic Myeloid Leukemia via launch of generic Imatinib
- ✓ Granted a compulsory license to launch Bayer's patent protected anti-cancer drug Nexavar in India





# Leading Position In Domestic Oncology Segment (Cont'd)



# Expanding Presence in Domestic Specialty Pharma Segment

#### **Domestic Specialty Pharma**

- Portfolio of 13 products catering primarily to Gastroenterology, Orthopaedics and Critical Care/CNS
- Currently products in oral and injectables dosage forms
- Select contract manufacturing assignments

#### **HepC Opportunity**







- Launched generic Sofosbuvir and its combinations for the treatment of Hepatitis C in India & Nepal under its brand HEPCINAT & HEPCINAT LP
  - Medicine used for chronic hepatitis C infection and sold globally by Gilead Sciences, Inc., under its brand Sovaldi
- Non-exclusive licensing agreement with Gilead Sciences for 101 countries including India reaching a target population of 103 million people
- Launched generic Daclatasvir in India under its brand Natdac
- Non-exclusive, royalty free licensing agreement with Medicines Patent Pool (MPP) and Bristol-MyersSquibb to manufacture and sell generic versions of Daclatasvir.
- Is one among the generic manufacturers who are first to launch Sofosbuvir, the combination drug Sofosbuvir+Ledipasvir, and Daclatasvir in India, thus is amongst the market share leaders in India

#### **Overview of Key Non-Hepcinat Products**

	Products	Active Ingredient	Dosage Form	Therapeutic Area
Endure sed fileson Marger	Natzold	Zoledronic Acid	Infusion Solution	Orthopaedics, Supportive Care
Organization at	Glatimer	Glatiramer Acetate	Injection	Multiple Sclerosis
Vacadores Company	Teravir	Tenofovir	Tablets	Hepatitis-B

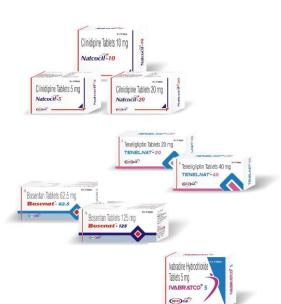


## Expanding Domestic presence with launch of new CnD Division

#### **Cardiology and Diabetology**



- Launched Cardiology and Diabetology (CnD) division in early 2017.
- Current portfolio of products include:
- The anti diabetics range which offers one of the highest prescribed DPP4 inhibitors Teneligliptin & Teneligliptin +Metformin for the treatment of type 2 diabetes Mellitus to cater to the Diabetes capital of the world.
- The cardiovascular range which offers a comprehensive list of anti-hypertensives including major brands like Cilnidipine & its combinations (NATCOCIL & range) which is a first line treatment of hypertension, Ivabradine (IVABRATCO) for stable angina & CHF, Bosentan (BOSENAT) used in the management of PAH (Pulmonary Arterial Hypertension).




	Overview of Key CnD Produc	ts
NATCO Brands	Active Ingredient	Indication
Natcocil	Cilnidipine	Hypertension
Tenelnat	Teneligliptin	Type 2 Diabetes Mellitus
Bosenat	Bosentan	Pulmonary Arterial Hypertension
Ivabratco	Ivabradine	Stable angina



# Expanding US Footprint Through a Differentiated Product Pipeline of Niche and Complex Products

- Pipeline of niche and complex generics products in US
- 38 ANDA filings including 16 Para IV filings with USFDA (as on March 31, 2016) targeting a combined market of over US\$16.3 bn^
- 19 approved ANDAs (1 yet to be launched)
- Adopts partnering strategy to develop and market products for the US with globally renowned pharmaceutical companies



\* 1 yet to be launched; ^ Source: IMS; Based on annual sales of products for 12-month period Jan-2015 to Dec-2015; # One ANDA filing withdrawn



# Expanding US Footprint Through a Differentiated Product Pipeline of Niche and Complex Products (Cont'd)

		Overview of Ke	y Filings			
Key Brand	Molecule	Therapeutic Segment / Indication	Dosage Form	Para IV	Para III	Market Size (US\$mn)#
Copaxone 20&40mg	Glatiramer 20&40mg	Multiple Sclerosis	PFS	✓		4,349.60
Gleevec	Imatinib Mesylate	Cancer - CML	Tablets	✓		2,375.38
Gilenya	Fingolimod	Multiple Sclerosis	Capsules	✓		1,765.16
Treanda	Bendamustine	Leukemia	Injection	✓		709.70
Nuvugil	Armodafinil	Antidepressants	Tablets	✓		482.11
Tamiflu	Oseltamivir Capsules	Influenza Infection	Capsules	✓		402.98
Entocort	Budesonide	Crohn's Disease	Capsules		✓	370.53
Vidaza	Azacitidine	Myelodysplastic syndrome	Injection		✓	238.63
Doxil	Doxorubucin	Cancer, Ovarian	Injection (liposomal)		✓	202.94
Jevtana	Cabazitaxel	Prostate Cancer	Injection	✓		■ 137.28
Fosrenol	Lanthanum Carbonate	End stage renal disease	Tablets	<b>√</b>	9	■ 118.56
Tykerb	Lapatinib Ditosylate	Breast Cancer	Tablets	✓		▮ 73.89
Revlimid*	Lenalidomide	Multiple Myloma	Capsules	✓		3,534.90
Nexavar*	Sorafenib	Liver, Kidney Cancer	Tablets	✓		300.00
Tracleer*	Bosentan	Hypertension	Tablets		✓	487.50

- US FDF product portfolio is predominantly focused on high-barrier-to-entry products that are difficult to formulate, difficult to manufacture or may face complex legal and regulatory challenges
- 16 Para IV filings with combined market size of US\$14.0bn1

Source: IMS; Based on annual sales of products for 12-month period Jan 2015 to Dec 2015 \* Represents REMS product, Market size estimated from respective Innovator's Annual Report



# **Expanding Europe & RoW Presence**

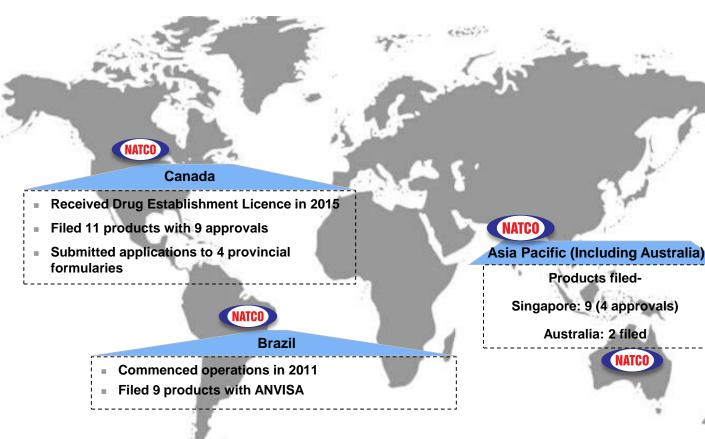
RoW formulation growth to be driven by launches in EU, scale up in Latin America and Canada and phased launch of generic Sovaldi

NATCO

Products filed-

Singapore: 9 (4 approvals)

Australia: 2 filed



#### Europe

- Sell our products in Eastern Europe, UK and Germany
- 4 approvals
- Distribution arrangements with our business partner

#### Venezuela

Sell our FDF products (oncology) to third parties

#### **HepC driven markets**

- Filed in over 40 countries
- Received approvals and import permits for over 10 countries

All data as of December 31, 2016.



# De-risked Business Model through Partnership with Global Pharmaceutical Players

#### **Mitigation Strategy**

US Market reach and Regulatory Challenges

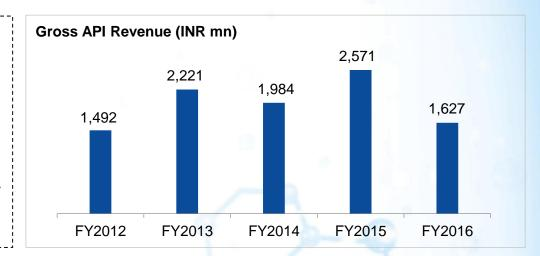
- Adopted and successfully implemented partnership strategy for international formulations product
  - Has product specific partnerships with global generic players at different stages of a potential ANDA filing
  - Entered into de-risked arrangements with marketing partner whereas the partner undertakes the responsibility of lengthy and complex litigation and regulatory issues and securing the ANDA approval
  - Global generic pharmaceutical companies have significant insight into global legal procedures and protocols enabling
    us to draw on their experience to successfully obtain the necessary regulatory approvals and effectively commercialize
    our products.





# Strong In-House API Development with Vertical Integration for Key Formulation Products

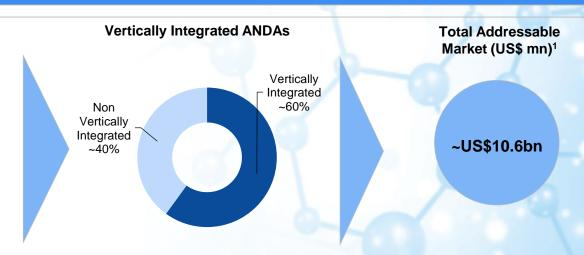
- Strategically important business develops APIs primarily for captive consumption of its FDF portfolio as well as third party sales
- Portfolio of 36 USDMFs with over 20 products under development (as of 31-Dec-2016)
- Focuses on complex molecules in oncology and CNS segments
  - Other therapeutic areas of focus includes Anti-asthmatic, Antidepressant, Anti-migraine, Anti-osteoporosis and G I Disorders
- Exports are focused on the US, EU, Canada, Latin America and South-East Asia
- Vertical integration for several APIs a key competitive advantage



#### Strategic Advantage with Backward Integration in Critical APIs

#### **API Strengths**

- ✓ Complex multi-step synthesis & scale-up
- ✓ Semi-synthetic fusion technologies
  - Fermentation / Biotech / Synthetic / Separation technologies
- ✓ Containment / High potency APIs
- ✓ Peptide (Solid phase) pharmaceuticals





All data as of March 31, 2016.



# Strong Research & Development Capabilities

Strong R&D capabilities demonstrated by its complex and niche product filings in formulations and API segments

- Two well equipped research facilities with capabilities across synthetic chemistry, biotech & fermentation, nano pharmaceuticals, new drug discovery & cell biology
  - Currently engaged in discovery and development of two key molecules which are in clinical phase studies - NRC-AN-019 (brain tumour, pancreatic cancer and CML) and NRC-2694 (Breast Cancer); NRC-019 has received orphan drug status in USA

# R&D as % of Standalone Revenue 6.6% 6.4% 7.1% 6.7% INR 377.79 Mn NR 406.59 Mn INR 517.17 Mn INR 703.09 Mn FY2013 FY2014 FY2015 FY2016

Function	No. of Labs	No. of Scientists
Process Research	10	80
Discovery - NCEs (Anti-cancer segment)	2	10
Analytical Development	5	45
Therapeutic Peptides	3	15
New formulation / Cell Biology / Animal house Toxicology / Molecular modeling & RDD	5	40
Biotechnology & Fermentation	3	15
Containment labs for high potency products	2	10
Bio-Analytical lab	2	10
NDDS & nano-pharmaceuticals	2	15
Development & Quality Assurance	1	10

#### 16 ANDAs Approved

(including 3 tentative approvals)

16 Para IV Filings

36 US DMFs Filed

Over 20 API products Under

Development



184 International Patents Filed
131 International Patents Granted

180 Indian Patents Filed83 Indian Patents Granted

All data as of December 31, 2016.



# Commitment to Manufacturing Excellence with a Culture of Quality and Compliance

#### **Formulations Manufacturing Facilities**

#### **Kothur Facility**



- Capability: Tablets, Capsules, Pellets, Injectables
- Key Regulatory Approvals:
   GMP, USFDA, German Health
   Authority, ANVISA
- USFDA Last Audit : January 2017

#### Nagarjuna Sagar Facility



- Capability: Ampoules, Vials, Lyophilized vials, Parenterals, Sterile Dry Powders
- Key Regulatory Approvals: GMP

#### **Dehradun Unit 6 Facility**



- Capability: Tablets, Capsules, Injectables
- Key Regulatory Approvals: GMP

#### **Dehradun Unit 7 Facility**



- Capability: Tablets, Capsules
- Key Regulatory Approvals:
   GMP, Public Health Service of the Netherlands (EU GMP)

#### **Guwahati Facility**



- GMP Compliant Facility
- Capability: Tablets, Capsules

## Formulations Facility Under Progress

#### **Vishakapatnam Facility**



- Located in a Special Economic Zone (SEZ)
- Capability: Cytotoxic & other Oral Solid Dosages
- Targeted towards US & other International regulated markets

#### **API Manufacturing Facilities**

#### **Mekaguda Facility**



- Key Regulatory Approvals: GMP, USFDA, German Health Authority, PMDA (Japan), Cofepris (Mexico)
- USFDA audit: Last approval January 2015

#### **Chennai Facility**



- Key Regulatory Approvals: GMP
- USFDA audit: Last approval August 2016



# **Experienced Management**



Mr. V.C Nannapaneni Chairman and Director



Over 42 years of experience in the Pharmaceutical Industry



Mr. Rajeev Nannapaneni Vice Chairman & CEO

- Holds bachelors degree in Quantitative Economics and History from Tufts University, Boston, USA
- Holds wide experience and exposure in General Management and Product Development



Dr. A.K.S Bhujanga Rao President (R&D and Technical)

- Awarded Ph.D.in Synthetic Organic Chemistry from the Indian Institute of Science (IISc), Bangalore
- Wide expertise in technology transfer to commercial scale, quality control regulatory affairs and Patents



**Dr. Linga Rao** President (Technical Affairs)

- Holds Masters degree in Science (Applied Chemistry) & Ph.D in Chemistry from JNTU, Hyderabad
- Over 35 years of experience in the pharmaceutical industry and has been working with Natco for over 21 years



Mr. P.S.R.K Prasad Executive Vice President

- Holds B.E. Mech. Engg. from Andhra University, Visakhapatnam
- Responsible for looking after the general administration, engineering, regulatory, training, environmental matters, safety, health, production and maintenance activities of the Company



M. Adinarayana Company Secretary & VP-Legal & Corporate Affairs

- Bachelors in Commerce and Bachelors in Law from Andhra University, Fellow Member of Institute of Company Secretaries of India
- 22+ years of experience within the Company in legal, secretarial and patent litigation areas



Mr. S.V.V.N.Appa Rao *CFO* 

- Over 25 years of experience including 20 years within the Company covering areas of accounting, financial controller, treasury
- Responsible for finance and treasury functions at the Company

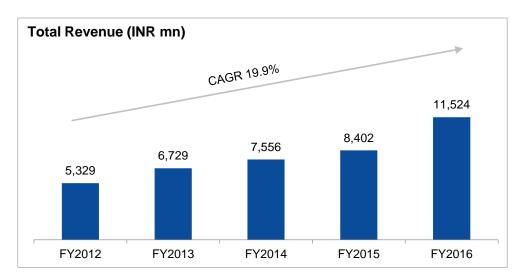


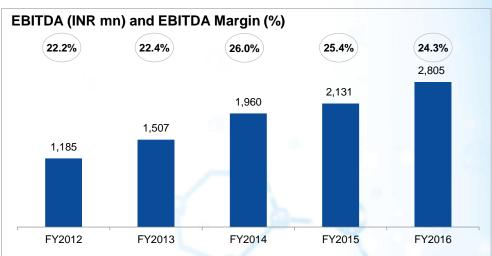
Mr. Rajesh Chebiyam
Vice President - Business
Development & Corp Support

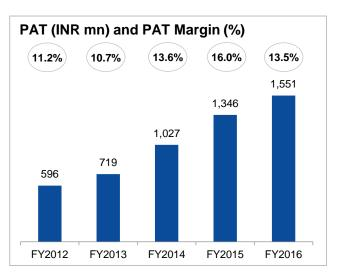
- Holds MBA from Babson College (USA) and Masters degree in Chemical Engineering from University of Rhode Island
- 20+ years of experience across supply chain, operations, business development, sales and strategy

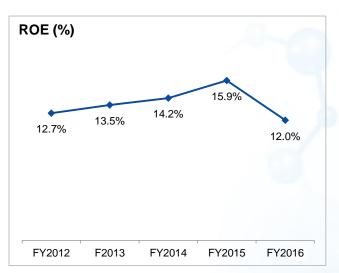


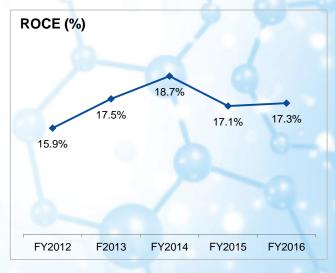
# Demonstrated Track Record of Topline and Earnings Growth













# **Historical Financials**

#### Consolidated Profit & Loss Statement (INR Mn)

Particulars	31- Mar 46	31-	31-
Revenue from operations (gross)	Mar-16 11794	Mar-15 8,382	Mar-14 7,447
Less : Excise duty	378	129	58
Revenue from operations (net)	11,416	8,253	7,389
Other income	108	149	167
Total revenue	11524	8,402	7,556
Expenses	11024	0,402	7,550
•		4 070	4 004
Cost of material consumed	3,037	1,673	1,601
Purchase of stock in trade	905	843	889
Change in Inventory	(530)	(92)	(158)
Employee benefits	1.867	1,369	1,128
Finance costs	229	317	366
Depreciation	510	473	304
Other expenses	3,441	2,326	2,135
Prior period expenses	0	1	0
Total expenses	9,458	6,908	6,266
Profit before exceptional items and tax	2,066	1,493	1,290
Exceptional item	-	151	_
Profit before tax	2,066	1,342	1,290
Current Tax	448	325	323
Deferred Tax Benefit	31	(310)	(14)
PAT (Before Minority interest)	1,538	1,303	981
Minority Interest	(13)	(43)	(46)
PAT (After Minority interest)	1,552	1,346	1,027

#### Consolidated Balance Sheet (INR Mn)

Particulars	31-Mar- 16	31-Mar- 15	31-Mar- 14
Share Capital	348	332	331
Reserves and Surplus	12,635	8,128	6,928
Net Worth	12,983	8,461	7,259
Minority Interest	49	50	69
Long-term borrowings	-	970	955
Deferred Tax Liabilities	144	119	431
Other Non-Current Liabilities	8	8	10
Long-term Provisions	125	95	111
Current Liabilities			
Short-term borrowings	984	1,685	986
Trade Payables	2,755	1,253	1,098
Other current liabilities	1,142	1,186	1,022
Provisions	49	13	17
Current Liabilities	4,929	4,137	3,123
Total Liabilities	18,238	13,840	11,957
Tangible Assets	7,046	6,640	6,127
Intangible Assets	89	459	320
CWIP	2,118	1,290	1,238
Non-current Investments	1	16	16
Long Term Loans & Advances	619	570	542
Other Non-Current Assets	42	35	32
Non Current Assets	9,915	9,011	8,276
Current Investments	210	1	3
Inventories	3,573	2,200	1,811
Sundry Debtors	2,616	1,924	1,188
Cash and Bank Balances	451	134	110
Loans and Advances	1,038	551	543
Other Current Assets	435	19	25
Current Assets	8,323	4,830	3,681
Total Assets	18,238	13,840	11,957

#### Consolidated Cash Flow Statement (INR Mn)

		,	
	31-Mar-16	31-Mar-15	31-Mar-14
Profit Before Tax	2,066	1,342	1,290
Add: Depreciation and Amortization	510	473	304
Less: Change in Working Capital	(1500)	(860)	(161)
Others (inc Tax & Other Adjustments)	(52)	(29)	7
Cash flow from operations	1,024	927	1,440
Net Capex	(1,393)	(1,192)	(1,104)
Others	(362)	45	14
Cash Flow from Investing	(1,755)	(1,148)	(1,089)
Proceeds from Equity	3,344	). <i>1</i>	1,085
Net Borrowings	(1,993)	714	(911)
Dividend Paid	(261)	(199)	(193)
Finance Cost Paid	(246)	(299)	(343)
Movement in minority interest	12	75	10
Cash Flow from Financing	856	291	(353)
Effect of currency adjustments	(8)	(48)	4
Net Increase/Decrease in Cash	117	22	3
Opening Balance	124	102	100
Closing Balance	242	124	102



# Historical Financials (contd.)

#### Segmental Breakdown (INR Mn)

		Nine months ended		
Revenue Division	Q3 – FY17	Q2 – FY17	Q3 – FY16	Q3 – FY17
API, Domestic	186.3	146.2	60.7	414.8
API, Exports	320.9	330.0	327.2	863.2
API Gross Revenue	507.2	476.1	387.9	1278.0
Formulations, Exports	1738.0	1354.4	361.7	3478.5
Income from Profit Sharing	1843.2	37.1	59.0	2005.9
Formulations Onco	882.7	773.7	588.5	2388.2
Formulations, Brand Pharma Non Onco	1121.4	1124.4	752.3	3589.6
Formulations, 3rd party, & miscel	184.4	268.6	357.7	662.3
Formulations Gross Revenue	5769.9	3558.3	2119.2	12124.5
Total Gross Revenue (including service income)	6305.0	4035.8	2519.7	13437.2
Other Operating & Non-Operating Income	419.5	550.6	118.5	1162.6
Stand-Alone Total Gross Revenue	6724.4	4586.4	2638.2	14599.8
Total Revenue, all subsidiaries	123.7	118.2	297.3	402.2
Consolidated TOTAL Gross Revenue	6848.1	4704.6	2935.5	15002.0

#### **Consolidated Financial Results (INR Mn)**

	Quarter ended			Nine months ended	
	Q3 – FY17	Q2 - FY17	Q3 - FY16	Q3 – FY17	
Total Revenues	6848.1	4704.6	2935.5	15002.0	
EBITDA	2663.1	1079.9	664.1	4567.1	
EBITDA Margin (%)	38.9%	22.9%	22.6%	30.4%	
PAT, comprehensive income	1947.6	659.7	370.4	3078.3	
PAT Margin (%)	28.4%	14.0%	12.6%	20.5%	

The Company adopted Indian Accounting Standards ("Ind AS") from 1 April 2016 and prior period figures have been reclassified wherever required to conform to the classification of the current period.



## Q3 – FY17 Highlights

(October – December 2016)



- Launched the first generic equivalent of TAMIFLU® Capsules in the USA market on December 12, 2016
- Received final approval for generic Budesonide Capsules, 3 mg, for USA market
- Received final approval for Generic Armodafinil tablets for USA market
- Received final approval for Generic Bendamustine HCI Powder for USA market
- Launched first generic version of Sofosbuvir/Velpatasvir under its brand Velpanat in Nepal
- Launched new Cardiology and Diabetology division for India market

#### **Financial Highlights**

Oncology

Q3 FY17 recorded a revenue of approximately INR 880 million, reflecting 14% growth over Q2 FY17.

**Branded Pharma** 

The revenues remained stable at approximately INR 1120 million in spite of demonetization pressure.

**Exports** 

Net sales of approximately INR 3580 million was driven predominantly by the sales of Oseltamivir product in the USA for the quarter, including profit sharing arrangement from our marketing partner.

